



# Amels Custom



Faribana V is a full displacement, Dutch pedigree yacht offering accommodation for 14 in five double and two twin staterooms. With her timeless interior design and exterior styling from the Winch Design studio, she offers classic lines coupled with substantial interior volume and is a superb opportunity for a discerning buyer of a well-built and elegant motoryacht. Only ever used privately and originally commissioned, custom built and delivered to a royal family, the combination of a classical interior, excellent deck spaces, a phenomenal sundeck, a full repaint in 2012, and special features such as an elevator, a beauty salon and three tende...





#### Measurements

Cruising Speed: 14 kn Max Speed: 15.8 kn Range: 4167 nmi LOA: 178 ft 10 in Beam: 32 ft Max Draft: 11 ft 6 in Fuel Tanks Capacity: 130000 L Fresh Water Tanks Capacity: 25290 L Number of double berths: 10 Number of twin berths: 4 Number of Cabins: 7 Number of Heads: 11

#### Propulsion

Engine #1 **Engine Make: CAT** Engine Model: 3512 WAF Primary Engines: Inboard Drive Type: Direct Drive Location: Port Engine Year: 1998 Hours: 1300 Power: 1650 hp Engine #2 **Engine Make: CAT** Engine Model: 3512 WAF Primary Engines: Inboard Drive Type: Direct Drive Location: Starboard Engine Year: 1998 Hours: 1300 Power: 1650 hp





#### Electronics

Depthsounder Radar Log-Speedometer Radar Detector Wind Speed and Direction Computer Repeater(s) TV Set **Navigation Center** VCR Plotter **DVD** Player Autopilot Radio Compass CD Player GPS **Cockpit Speakers** VHF

#### **Inside Equipment**

Stern Thruster Dishwasher Bow Thruster Washing Machine Electric Bilge Pump Oven Manual Bilge Pump Microwave Oven Air Compressor Marine Head Air Conditioning Electric Head Heating Chemical Head





Hot Water Refrigerator Fresh Water Maker Deep Freezer Sea Water Pump Battery Charger

#### **Electrical Equipment**

Shore Power Inlet Generator Inverter

### Outside Equipment/Extras

Teak Cockpit Teak Sidedecks Gangway Hydraulic Gangway

### Speed and Range

Speed Max (Spec Data): 15.87 kts. 2360 kW. Range: 2600 nm Speed Cruising:13.8 kts. Range: 3590 nm Speed Long Range:12.4 kts. Range: 4167 nm

### Mechanicals

Main Engines: 2 x Caterpillar 1650hp or 1230kW @ 1600RPM. Type: 3512 WAF Total Hours: Port – 7,445, Stbd – 7,456 **Main Engines Serviced 2015** : Port 18/6/15 Running Hrs since - 666 Stbd 21/7/15 Running Hrs since - 617 Gearboxes: Reintjes WAF 741 Steering Gear: Ulstein-Norway-Type 3R562-160 Bowthruster: Roe Propeller BV 80kW Generators: 3 x Caterpillar – 174kW **Generators rebuilt 2015/16**: Port 10/4/16 Running Hrs since - 990 Centre 23/7/15 Running Hrs since - 1274 Stbd 24/6/15 Running Hrs since - 1171





Voltage: 220/380v 3 Phase 50Hz RPM: 1500 – Type: 3306 DIT Anchors: 2 x Zuo Sezamor – H/Holding - Holding Power 675kg each Chains: 2 x 178m (26m/m Diameter U2) - 6 ?2 Cable either side Windlass: Ben Buchele KDKF 160 L-6 – 380v Propellers: LIPS BV 5 Blade Ni Al 9(CU3) Bronze Weight 537kg 1800mm Screw Angle 31.8 Watermakers: 2 x Idromar International (Reverse Osmosis) Capacity: 8700lt each per day Stabilisers: Vosper Thornycroft 400-5081016/05. Model: 3 L 300 Series 3.75 sqm Tender Cranes: 3 x JF Van Driel & Zonen BV, Holland Lifting Capacity: 1500kg SWI

### Accommodations

Number of twin berths: 4 Number of double berths: 10 Number of cabins: 7

#### Tenders

Tender 1: Diva Royale Limousine 7m w/ Volvo Penta Inboard 125kW Tender 2: Nova Marine 5m w/ Yamaha Outboard 90hp Rescue Boat: Avon 5.4m w/ Yamaha Outboard 90hp Jetskis: 2 x Sea-Doo 1200 2m, Sea-Doo 130hp

### **Other features**

Elevator serving all decks. Large private sundeck pool w/Jacuzzi jets & swim jet. Full new paintwork in Matterhorn white as 2012 7 cabins

#### Disclaimer

The Company offers the details of this vessel in good faith but cannot guarantee or warrant the accuracy of this information nor warrant the condition of the vessel. A buyer should instruct his agents, or his surveyors, to investigate such details as the buyer desires validated. Hours listed





may vary from actual hours due to recent use. Purchaser is encouraged to verify hours prior to purchase. This vessel is offered subject to prior sale, price change, or withdrawal without notice.





# **Additional Information and Photos**



Profile night



running aerial aft



running aerial aft2



Salon1



Salon5



Salon3





# **Additional Information and Photos**



Game



Skylounge



Skylinge2



Dining



Salon4



Master1





# **Additional Information and Photos**



bath1



Master2



Master3



bath2



Upper salon1



VIP2





# **Additional Information and Photos**







Aft settee



Aft Seating



aft dining



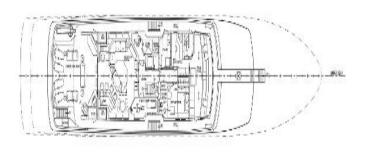
Transom



Bridge

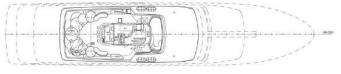






Deck Plan1

Layout Plan

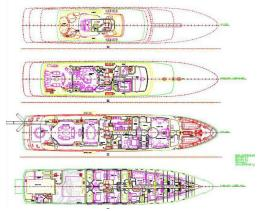





Deck Plan Top



Plan profile







Deck Plan Main